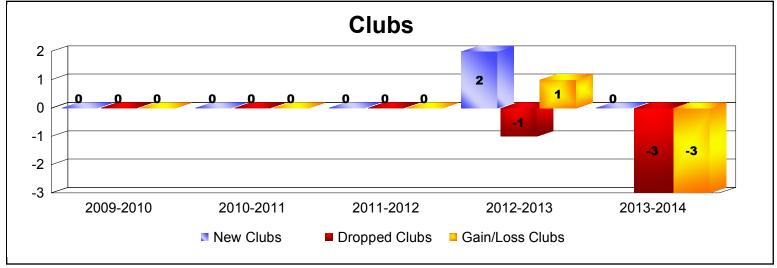
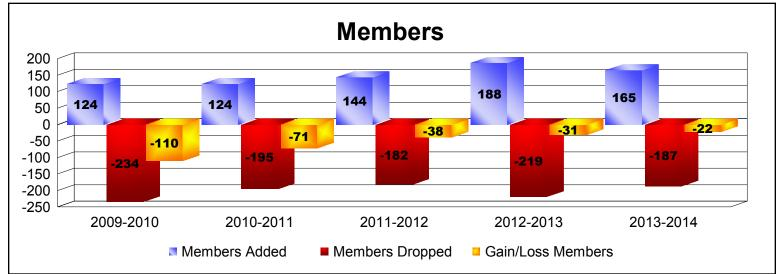
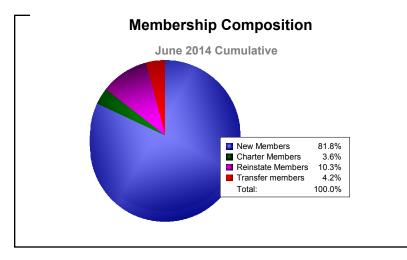
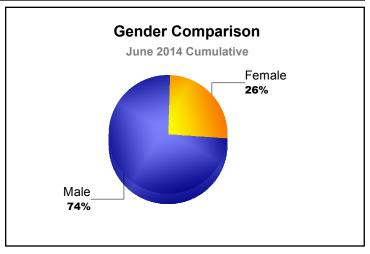
District 18 O As of June 2014 Cumulative

Year	New Clubs	Dropped Clubs	Gain/ Loss Clubs	New Members	Charter Members	Reinstate Members	Transfer Members	Total Member Added	Total Members Dropped	Gain/ Loss Members
2009-2010	0	0	0	114	2	3	5	124	-234	-110
2010-2011	0	0	0	116	0	5	3	124	-195	-71
2011-2012	0	0	0	131	0	9	4	144	-182	-38
2012-2013	2	-1	1	106	71	5	6	188	-219	-31
2013-2014	0	-3	-3	135	6	17	7	165	-187	-22
Average	0	-1	0	120	16	8	5	149	-203	-54









MBR0065 Page 1 of 1 9/2/2014 12:31:37PM